

# **Cambridge International Examinations**

Cambridge International Advanced Subsidiary and Advanced Level

CANDIDATE NAME					
CENTRE NUMBER			CANDIDATE NUMBER		

PHYSICS 9702/33

Paper 3 Advanced Practical Skills 1

October/November 2015

2 hours

Candidates answer on the Question Paper.

Additional Materials: As listed in the Confidential Instructions.

#### **READ THESE INSTRUCTIONS FIRST**

Write your Centre number, candidate number and name on all the work you hand in.

Write in dark blue or black pen.

You may use an HB pencil for any diagrams or graphs.

Do not use staples, paper clips, glue or correction fluid.

DO **NOT** WRITE IN ANY BARCODES.

### Answer both questions.

You will be allowed to work with the apparatus for a maximum of one hour for each question.

You are expected to record all your observations as soon as these observations are made, and to plan the presentation of the records so that it is not necessary to make a fair copy of them.

You are reminded of the need for good English and clear presentation in your answers.

Electronic calculators may be used.

You may lose marks if you do not show your working or if you do not use appropriate units.

Additional answer paper and graph paper should be used only if it becomes necessary to do so.

At the end of the examination, fasten all your work securely together.

The number of marks is given in brackets [ ] at the end of each question or part question.

For Examiner's Use		
1		
2		
Total		

This document consists of 12 printed pages.



## You may not need to use all of the materials provided.

- 1 In this experiment, you will investigate the equilibrium of a wooden rod.
  - (a) Set up the apparatus as shown in Fig. 1.1.

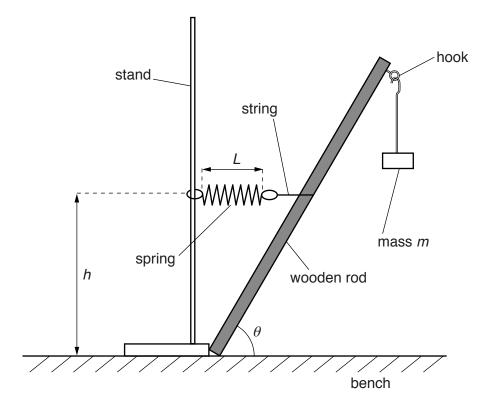


Fig. 1.1

The mass m should be 60g. The string should be approximately half-way along the wooden rod. The spring should be horizontal.

**(b) (i)** Measure and record the length *L* of the coiled part of the spring.

*L* = ......[1]

(ii) Measure and record the height *h* of the loop of the spring above the bench.

h = .....

(iii) Measure and record the angle  $\theta$  between the wooden rod and the bench.

 $\theta$  = .....°

/ _ \	01		1 -	00
C	Change	mass	m to	80 g.

Adjust the position of the spring and string so that the length L is the same as in (b)(i) and the string is horizontal.


Repeat (b)(ii) and (b)(iii).

h =	

$$\theta$$
 = .....°

	4			
(d) (i)	Copy your value of $L$ from <b>(b)(i)</b> . $L = \dots$			
(ii)	Change $m$ and repeat <b>(b)(ii)</b> and <b>(b)(iii)</b> until you have six sets of values of $m$ , $h$ and $\theta$ .  For each value of $m$ , adjust the position of the spring and string so that $L$ is the same as in <b>(d)(i)</b> and the spring is horizontal.			
	Include your values from <b>(b)</b> and <b>(c)</b> .			
	Also include values of $\frac{h}{\cos \theta}$ in your table.			
	[10]			

- (e) (i) Plot a graph of  $\frac{n}{\cos \theta}$  on the *y*-axis against *m* on the *x*-axis. [3]
  - (ii) Draw the straight line of best fit. [1]
  - (iii) Determine the gradient and *y*-intercept of this line.



6

(f) The quantities h,  $\theta$  and m are related by the equation

$$\frac{h}{\cos\,\theta} = Am + B$$

where A and B are constants.

Using your answers in **(e)(iii)**, determine the values of *A* and *B*. Give appropriate units.

A =		
B=		
	[2]	

© UCLES 2015 9702/33/O/N/15



**PMT** 

# You may not need to use all of the materials provided.

- 2 In this experiment, you will investigate the motion of a loaded wooden rod.
  - (a) (i) Set up the apparatus as shown in Fig. 2.1.

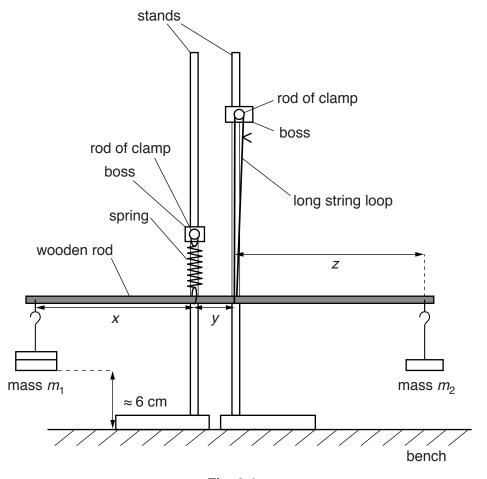


Fig. 2.1

Support the wooden rod by passing it through the loop of the spring and the long string loop.

Mass  $m_1$  should be 200 g and mass  $m_2$  should be 100 g.

The bottom of mass  $m_1$  should be approximately 6 cm above the bench.

(ii) Adjust the apparatus until the wooden rod is balanced and horizontal. The spring and long string loop should be vertical.

(111)	Measure and record the distances x, y and z a	as snown in Fig. 2.1, where	
	$x$ is the distance between the loop above $m_1$ a $y$ is the distance between the spring loop and		
	z is the distance between the long string loop		
	X	=	
	у	=	
	Z	=	
		[2]	
(iv)	Estimate the percentage uncertainty in your va	alue of <i>y</i> .	
		=[1]	
<b>(b)</b> Cal	Iculate C where		
	$C = m_1(x+y)^2 + m_2 z^2.$		
	С	=[1]	

(c) (i) Pull the left side of the wooden rod down by 5 cm.

Release the wooden rod and watch the movement.

The wooden rod will move up and down again, completing a cycle as shown in Fig. 2.2.

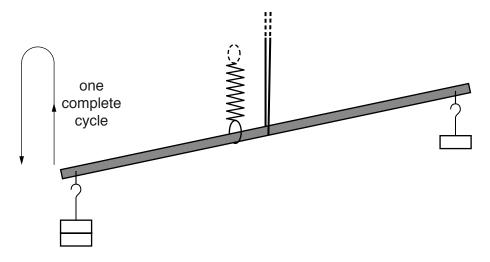


Fig. 2.2

(ii) The time taken for one complete cycle is T.

By timing several of these complete cycles, determine an accurate value for *T*.

<i>T</i> =[2]	

(iii) Calculate  $T^2$ .

 $T^2 =$ 

(iv) Justify the number of significant figures that you have given for your value of  $T^2$ .

.....[1]

(d)	Keeping distance $y$ constant, change $m_2$ to $(c)(ii)$ and $(c)(iii)$ .	50g and repeat (a)(ii), (a)(iii), (b), (c)(i),	
		<i>x</i> =	
		<i>y</i> =	
		z =	
		C =	
		$T = \dots$ $T^2 = \dots$	
		[3]	

(e)	It is suggested that the relationship betwe	en Tand Cis
-----	---	-------------

$$T^2 = kC$$

where k is a constant.

(i) Using your data, calculate two values of *k*.

first value of $k = \dots$	
1110t Value of A = 1	
second value of $k = \dots$	
	[1]

(ii) Explain whether your results in (e)(i) support the suggested relationship.

[1]	

Describe four sources of uncertainty or limitations of the procedure for experiment.	
1	
2	
3	
4	
	[4]
Describe four improvements that could be made to this experiment. You suggest the use of other apparatus or different procedures.	ı may
suggest the use of other apparatus or different procedures.  1	
suggest the use of other apparatus or different procedures.  1	
suggest the use of other apparatus or different procedures.  1	
suggest the use of other apparatus or different procedures.  1	
suggest the use of other apparatus or different procedures.  1	
suggest the use of other apparatus or different procedures.  1	

Permission to reproduce items where third-party owned material protected by copyright is included has been sought and cleared where possible. Every reasonable effort has been made by the publisher (UCLES) to trace copyright holders, but if any items requiring clearance have unwittingly been included, the publisher will be pleased to make amends at the earliest possible opportunity.

To avoid the issue of disclosure of answer-related information to candidates, all copyright acknowledgements are reproduced online in the Cambridge International Examinations Copyright Acknowledgements Booklet. This is produced for each series of examinations and is freely available to download at www.cie.org.uk after the live examination series.

Cambridge International Examinations is part of the Cambridge Assessment Group. Cambridge Assessment is the brand name of University of Cambridge Local Examinations Syndicate (UCLES), which is itself a department of the University of Cambridge.